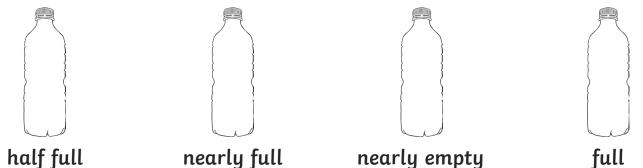
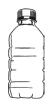
## **Capacity and Volume**

Can you draw a line on each container to show the water level at the correct volume?



half fullnearly fullnearly emptyWhich container has the smallest capacity?Circle one.





Which container has the greatest capacity? **Circle one.** 





Which container has the greatest capacity? **Circle one.** 



Which container has the smallest capacity? Circle one.





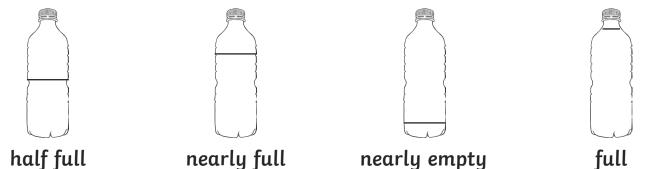






## Capacity and Volume Answers

Can you draw a line on each container to show the water level at the correct volume?



half fullnearly fullnearly emptyWhich container has the smallest capacity?Circle one.





Which container has the greatest capacity? **Circle one.** 





Which container has the greatest capacity? Circle one



Which container has the smallest capacity? Circle one.









